

# **MANUAL & MECHANICAL VALVE**

Series DP2

Cat No DP2 - 01 - 02

#### MANUAL & MECHANICAL VALVES - M5

#### **Features**

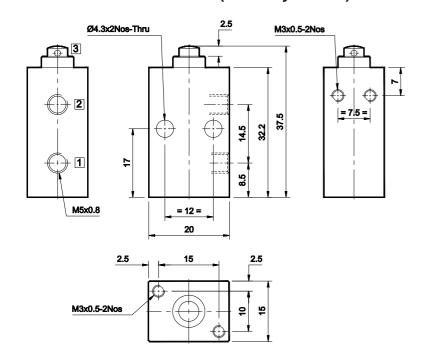
- □ 3/2 Normally Closed version
- Basic, Roller lever and Finger lever versions available
- □ Poppet seating arrangement
- No exhaust overlap



## **Technical Specifications**

Model	3/2 (Normally Closed)
Port size	M5
Ambient / Medium Temperature	5° - 60° C
Max. Working pressure	8 bar
Stroke	2.5 mm
Medium	Compressed air, Filtered, Lubricated
Flow	(1  ightarrow 2) - 130 lpm
Materials of construction	Housing : Aluminium, Seals : Nitrile

### 3 / 2 Stem actuated valve (Normally closed)





1 - Inlet,	2 - Outlet,	3 - Exhaust

Model	DP242O70
Symbol	2 13

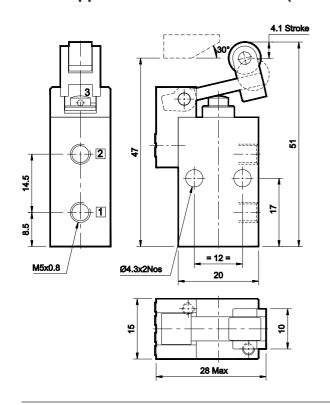


# **MANUAL & MECHANICAL VALVE**

Series DP2

Cat No DP2 - 01 - 02

### 3 / 2 Poppet valve with Roller lever (Normally closed)

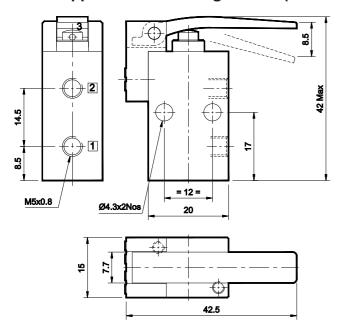




1 - Inlet,	2 - Outlet,	3 - Exhaust
Model	DP24	12R70

Model	DP242R70
Symbol	2

### 3 / 2 Poppet valve with Finger lever (Normally closed)





3 - Exhaust 1 - Inlet, 2 - Outlet,

Model	DP242N70
Symbol	2 1 3

#### **How to Order**

While ordering valves, mention the model number given in the corresponding tables.